Tentative Budget FY 2020

April 16, 2019



Agenda

- 1. Budget Process Review
- 2. FY 2020 Budget in Brief
- 3. Budget Document
- 4. Budget Tools
 - Balancing Spreadsheet
 - Tax & Rate Estimator
 - Public Online Balancing Tool
- 5. Calendar
- 6. Adopt Resolution



Process Review

- Internal Studies
 - Capital facility study
 - Long-term plan analysis
 - Property tax analysis
 - Fee comparison study
- Outside Studies
 - Kerri Nakamura & Associates
 - Property tax presentation
 - Lewis Young Robertson & Burningham
 - Comprehensive Financial Sustainability Plan



February 12th Workshop

General Fund – Historical Overview

		2015		2016		2017		2018		2019		5-Year		2020
		Budget		Budget		Budget		Budget		Budget		Average	E	stimated
Revenues	\$ {	50,895,662	\$:	51,820,078	\$	52,866,180	\$	54,503,287	\$	55,218,667	\$	53,060,775	\$	56,225,177
Expenses	\$ 5	50,895,662	\$ \$	51,820,078	\$	52,866,180	\$	54,503,287	\$	55,218,667	\$	53,060,775	\$	52,996,720
Total	\$	-	\$	-	\$	-	\$	-	\$	-	\$	-	\$	3,228,457
	-													
Dollar Change	\$	1,517,077	\$	924,416	\$	1,046,102	\$	1,637,107	\$	715,380	\$	1,168,016	\$	1,006,510
Percent Change		3.07%		1.82%		2.02%		3.10%		1.31%		2.26%		1.82%

We generally allocate at least \$500,000 to one-time items.

February 12th Summary

- 1. About \$3.2M in available ongoing revenue
 - Allocate a portion of this to one-time items
- 2. Approximately \$1.9M of one-time, general revenue for capital projects
- 3. About \$4.1M of restricted revenue for capital projects
- 4. To maintain service levels and a quality workforce, the compensation plan will likely require a large portion of the available ongoing revenue

Council Priorities Exercise (March)

General Compensation	Infrastructure	General Compensation	General Compensation	Fund Balance to 15%	General Compensation	Targeted Fire Compensation Increase
Public Safety Benefits	General Compensation	Facilities O&M	Public Safety Compensation	Gradual Tax Increase Possible	Increase lobby funding	Increase Fire FTEs
	Fire Compensation	New Parks & Rec Building	Increase FTEs	Cạpital project funding plan	Parks & Trails	General Compensation
	Technology for Government Efficiency	Tax Increase Possible	Tax Increase Possible	Infrastructure	No new bonding	Tax Increase Possible
	Technology: resident experience	GO Bond Possible	Facilities Environmental Upgrades		No property tax increase	Internal Services FTEs
		Targeted Fire Compensation Increase	Alternative funding strategies	Sidewalk/Safe Walking routes	Increase FTEs	

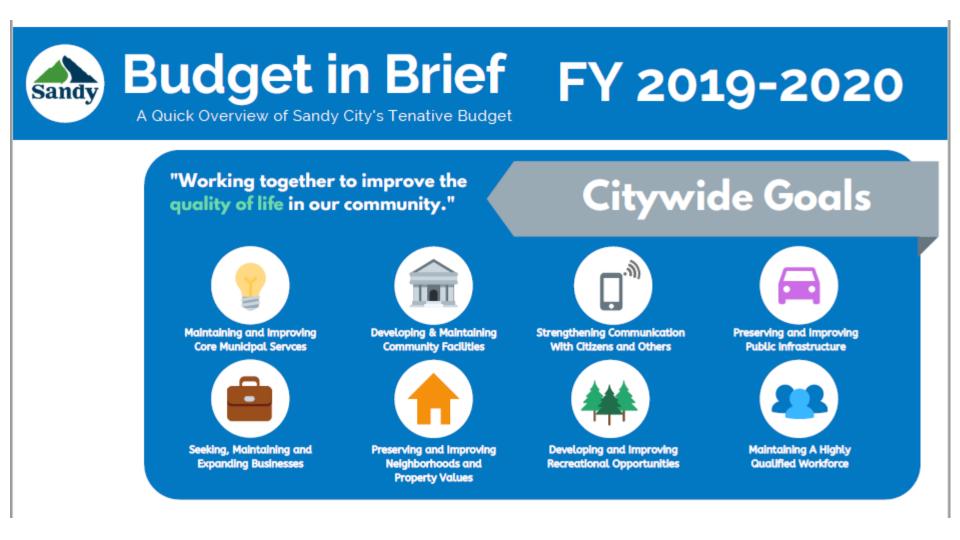
Priorities Key: 1. General Compensation 2. Infrastructure 3. Public Safety 4. Increase FTEs 5. Tax Increase

Today's Tentative Budget

General Fund Historical Overview

	2015	2015 2016				2017 2018					5-Year		2020
	Budget				Budget		Budget		2019 Budget		Average		Estimated
Revenues	\$ 50,895,662	\$	51,820,078	\$	52,866,180	\$	54,503,287	\$	55,218,667	\$	53,060,775	\$	56,231,896
Expenses	\$ 50,895,662	\$	51,820,078	\$	52,866,180	\$	54,503,287	\$	55,218,667	\$	53,060,775	\$	56,231,896
Total	\$ -	\$	-	\$	-	\$	-	\$	-	\$	-	\$	-
Dollar Change	\$ 1,517,077	\$	924,416	\$	1,046,102	\$	1,637,107	\$	715,380	\$	1,168,016	\$	1,013,229
Percent Change	3.07%		1.82%		2.02%		3.10%		1.31%		2,26%		1.83%
											4		

\$755,000 allocated to one-time items.



Consolidated Budget \$117.6M

The consolidated budget includes operating and capital expenditures for the entire City. The total budget is made up of various funds, to ensure that money received or collected is spent appropriately, transparently, and in compliance with the law.



General Fund

The General Fund pays for the operation of government services that benefit the general public. This includes parks, community events policing, firefighters, roads, planning, and court services.



General Fund Balance

Sandy City's policy is to maintain a reserve to ensure financial stability when revenues fall short or when emergencies arise. This budget adds \$126,000 to reach our target amount, which is 12% of General Fund revenues in fund balance.

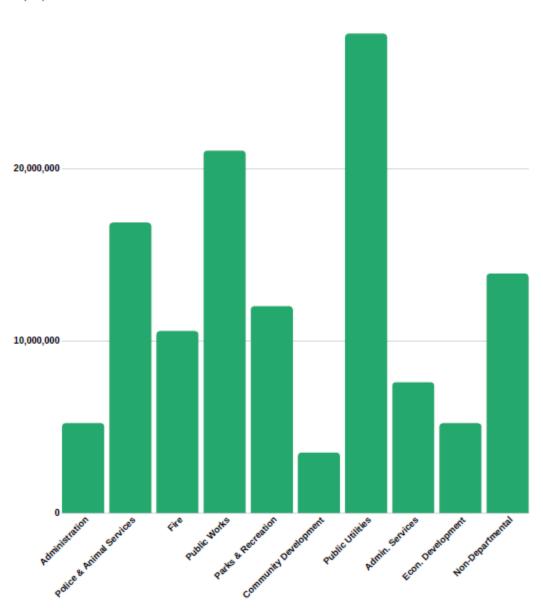


Debt Servicing (Bond Payments)

Sandy City uses a "pay-as-you-go" strategy with some long-term financing to keep the debt burden low. Sandy City also maintains a AA+ bond rating from Standard and Poor's. This year's general debt payments will total around \$9.9 million dollars, 7% of which comes from the General Fund.

Figure 1. "Consolidated Department Budgets"





Revenues

Figure 2. "Consolidated Revenues, FY 2020"

Challenges with General Revenues

The costs of maintaining our service levels throughout the community have continued to grow each year from inflation and population growth. A major issue facing the City is that two of our three major financing sources for our General Fund, property and franchise taxes, are declining or remaining stagnant and unable to keep up with rising costs. This means our revenues have less buying power, which makes it increasingly more difficult to maintain our service levels:

\$22,898,000 General Sales & Use Taxes

We depend heavily on sales and use taxes (it's the city's biggest revenue source), but this financing source is volatile and can make it difficult to maintain our services during economic downturns.

\$7,447,000 Franchise Tax

Local franchise taxes on private utilities and telecommunications companies have steadily been decreasing each year. These revenues are estimated to drop by \$426,000 this year.

\$9,415,000 Property Taxes

The city's property tax rates are set to bring in the same fixed amount of revenue each year regardless of property valuations, and consequently do not adjust for inflation.

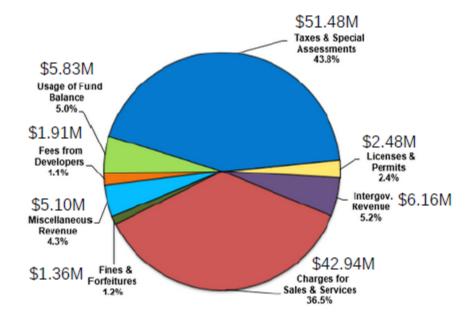
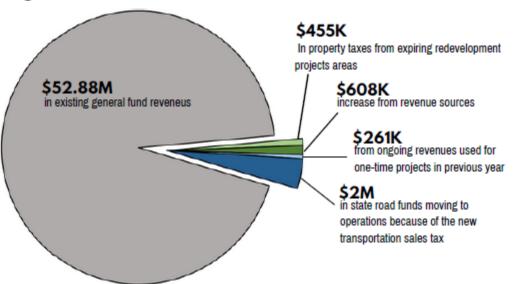


Figure 3. "New General Fund Revenues, FY 2020"



Revenues

Challenges with General Revenues

The costs of maintaining our service levels throughout the community have continued to grow each year from inflation and population growth. A major issue facing the City is that two of our three major financing sources for our General Fund, property and franchise taxes, are declining or remaining stagnant and unable to keep up with rising costs. This means our revenues have less buying power, which makes it increasingly more difficult to maintain our service levels:

\$22,898,000 General Sales & Use Taxes

We depend heavily on sales and use taxes (it's the city's biggest revenue source), but this financing source is volatile and can make it difficult to maintain our services during economic downturns.

\$7,447,000 Franchise Tax

Local franchise taxes on private utilities and telecommunications companies have steadily been decreasing each year. These revenues are estimated to drop by \$426,000 this year.

\$9,415,000 Property Taxes

The city's property tax rates are set to bring in the same fixed amount of revenue each year regardless of property valuations, and consequently do not adjust for inflation.

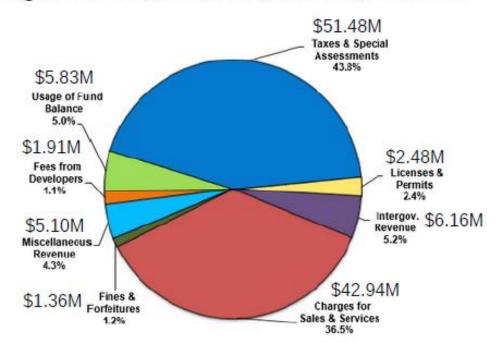
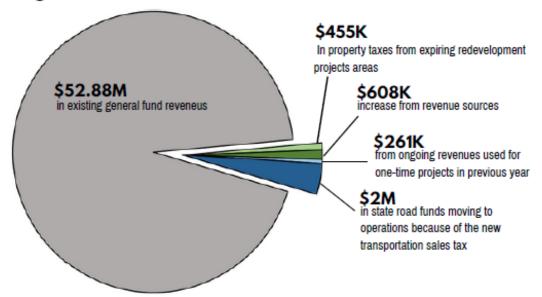


Figure 2. "Consolidated Revenues, FY 2020"

Figure 3. "New General Fund Revenues, FY 2020"



The city would have little funding (less than \$650,000) to put towards increasing costs, needed maintenance, or increasing demand for existing services this year if it weren't for two major changes that provided additional income for general use:



Two of the city's redevelopment project areas, which seek to bring in new businesses and increase property values over a number of years, have finished and will bring in a new infusion to our ongoing property tax revenues of about \$455,000.

\$2M

The State of Utah has created a new local sales tax option that allows local governments to increase the sales tax rate, with the intent of generating revenues specifically for transportation capital projects. We're estimating to bring in \$2 million in new revenues, which will be used for capital road improvements. This frees up other funds to be used on the operations and maintenance of our roads.

Utility Base Rates (Monthly) This year, only the waste/recycling utility rate is increasing, to adjust for the

This year, only the waste/recycling utility rate is increasing, to adjust for the growing costs of providing recycling services. There are also new rates for our glass recycling program starting this upcoming fiscal year.

FY 2019	FY 2020
\$14.43	\$14.43
\$ 6.00	\$ 6.00
\$ 2.98	\$ 2.98
\$14.45	\$15.95
-	\$25.00
-	\$ 8.00
	\$14.43 \$ 6.00 \$ 2.98 \$14.45

"Water bills include a base rate, with additional charges for usage. This base rate is for a standard residential meter (3/4"). For more detail on water billing, please refer to the consolidated fee schedule in our actual budget book or visit Sandy City's website at https://sandy.utah.gow/departments/public-utilities/utility-billing

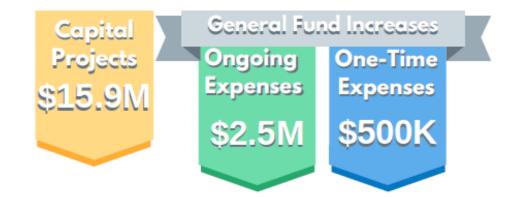
Want To Make More Environmentally-Friendly Improvements To Your Home?

The Mayor's Office has allocated \$25,000 for new sustainability grants available to residents.



Expenditures

Each year, all budgets are reviewed to determine how to best allocate available revenue to meet service demands. New revenue helps cover the increasing costs of maintaining existing services, expanding services because of growth in our community, or the changing needs of the citizens. Below are some highlights outlining how general and restricted revenues would be spent in this year's tentative budget:



Maintaining A Highly Qualified Workforce



With competitive salaries and benefits, Sandy City can recruit and retain qualified employees who can do the job right, which is critical in providing the best service possible to our residents. That's why the tentative budget includes **\$1.5 million** in general compensation increases citywide, along with **\$190,000** in targeted pay adjustments for our firefighters.

Pay Period Calendar Adjustment

- FY 2020 Pay Periods:
 - There are 26.2 pay periods in FY 2020 compared to 26.0 pay periods in FY 2019. This is an anticipated cost increase of \$315,000 to all funds.



Compensation Plan

Guiding Principles

- Appropriate Pay Ranges
 - Market competiveness
 - Economic indicators (e.g., CPI) and market review
 - Economic conditions (e.g., Job Market / Unemployment Rate)
- Appropriate Pay for Individual Employees
 - Paying employees appropriately for individual contribution
 - Progression through salary ranges
 - Step and Grade pay plan for Police and Fire
- Fiscal Responsibility
 - Available revenues
 - Service and staffing levels
 - Public sentiment
 - Regulatory compliance (i.e. Affordable Care Act)

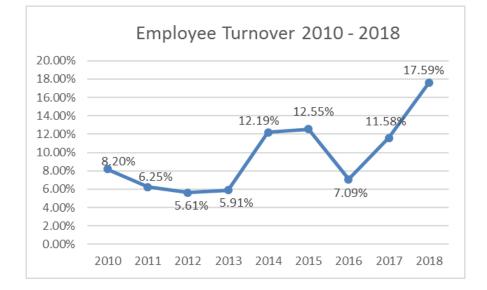
Reasons for Proposed Plan

- Economic data
- Turnover data
- Outside market surveys
- Salary survey data
- Internal equity factors
- Financial Responsibility



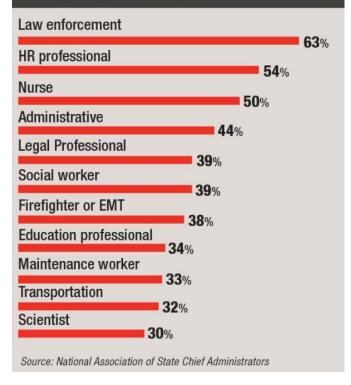
Economic Indicators

- 2018 CPI (U.S.): 2.2
- 2019 Projected CPI (U.S.): 2.5
- Unemployment Rate (U.S): 3.8%
- Unemployment Rate (UT): 3.0%



The Jobs People Aren't Applying to Anymore

The biggest application drops between 2013 and 2017



Outside Market Surveys

• "U.S. salary budgets are projected to rise by an average of 3.2% in 2019, up from an actual year-over-year increase of 3.1% for 2018, according to the WorldatWork 2018-2019 Salary Budget Survey."

- SHRM, "2019 Salary Budgets Inch Upward Ever So Slightly" by Stephen Miller

• A Willis Towers Watson survey reports that for organizations intending to give pay increases in 2019, the average expected increase is 3.0% - 3.1%.

- Wills Towers Watson 2018 General Industry Salary Budget Survey – U.S.

• "In 2018, the reported overall average salary structure adjustment is 2 percent, WorldatWork reported...For 2019, the projected average adjustment is 2.1 percent overall but 2.2 percent for exempt salaried and officers/executives."

- SHRM, "2019 Salary Budgets Inch Upward Ever So Slightly" by Stephen Miller

Salary Survey

- Conducted on an annual basis.
- 45 positions encompassing 301 (60%) employees
- Compare to 12 other entities (ULCT Cluster) on pay & benefits. For a position to be included, it must have at least 5 matches.

		MIN.	MAX.	ACT. AVG.
FY 2016	City-Wide Weighted Avg.	0.98	1.00	0.99
FY 2017	City-Wide Weighted Avg.	0.98	1.00	0.99
FY 2018	City-Wide Weighted Avg.	0.97	0.98	0.99
FY 2019	City-Wide Weighted Avg.	1.04	1.01	1.01
FY 2019	City-Wide Weighted Avg. w/o Public Safety	0.97	0.95	0.98

Salary Survey

Sandy City, Utah Pay Scale - Budget FY 2019 Executive Summary

Ci	City to Market Ratio													
BAND	MIN.	MIN. MAX.												
2	0.96	0.95	0.96											
3	0.96	0.94	0.97											
4	0.96	0.95	0.97											
5	0.98	0.96	1.03											
6	1.10	0.99	1.11											
7	0.89	0.93	1.03											
City-Wide Weighted Avg	0.97 g.	0.95	0.98											

Position Title	Band	Range Min	Range Max
SECRETARY	2	-0.03%	-5.16%
JUSTICE COURT CLERK*	2	-7.52%	-8.55%
RECORDS SPECIALIST	2	-1.01%	-1.86%
METER TECHNICIAN	2	-3.09%	-3.23%
UTILITY BILLING CLERK	2	-3.24%	-4.44%
STREET WORKER I - II	3	-4.28%	-4.38%
CREW LEADER	3	-5.24%	-8.31%
EXECUTIVE SECRETARY	3	-5.06%	-4.79%
FLEET TECHNICIAN	3	-3.64%	-6.07%
PLANS EXAMINER	4	-2.01%	-7.73%
ACCOUNTANT II	4	-2.74%	-4.25%
PROF BUILDING INSPECTOR*	4	-7.16%	-6.42%
GROUNDS SUPERVISOR*	4	-6.88%	-7.86%

*Comp plan proposal includes reclassification of this position.

4%

3%

Compensation Plan Proposal

- FY 2020 Compensation Plan (pay & benefits):
 - 2.7% increase for general & governmental funds
 - 3.0% increase including enterprise funds

Compensation Plan Proposal Components

- 1. Pay Plan
 - Additional 2% market adjustment to positions in bands 2 and 3
 - Additional 1% market adjustment to positions in band 4

2. Benefits

- Health Plan 4.79% increase
- Retirement No change
- Other Benefits Change to voluntary supplemental plans

Maintaining & Improving Core Services



As society becomes more interconnected through the internet and technology, the way people (and governments) communicate with the rest of the world is changing. **\$166,500** has been budgeted for fiber optic expansion to Fire Station #34, Fire Station #32, and the Alta Canyon Sports Center to increase the effectiveness and speed of services at these sites. To ensure that your communication and interaction with the city remains secure, **\$166,000** is being put towards hiring a cyber-security analyst, purchasing security software, and providing additional security training to existing staff.

In addition to technology, money will be spent to maintain existing levels of service or to expand them as our city changes. \$250,000 will be invested in preparation for the expansion and relocation of Fire Station #31 to better service the Cairns District and surrounding areas, and \$195,000 will be put into fuel and parts to ensure the city's fleet continues to operate smoothly. To help manage the city's water system, there is \$75,000 budgeted for a new water operator.

Communication With Citizens



As part of this push to improve the technology that securely connects our citizens with its local government, \$46,000 is being put towards re-designing the city's website. Also, \$127,000 will also be put towards hiring a DevOps engineer, who will further improve cyber-security, provide quality assurance to other programmers, and allow residents to access services more conveniently and efficiently through interactive web platforms. \$25,000 is also being put towards emergency management to improve communications between residents and the city when events arise.

Roads & Infrastructure



Because of recent legislation Sandy City is estimating \$2,000,000 in new, earmarked sales tax revenues dedicated to fixing the city's roadways, in addition to \$1,265,000 from other existing revenue sources. \$840,000 has been allocated for hazardous concrete repair on the city's many walkways, and \$1,000,000 in grant money to create a pedestrian tunnel at 102000 South/Beetdigger Boulevard to expand the Dimple Dell Trail System.

Parks & Green Space




\$157,000 to bring on two police officers dedicated to patrolling and protecting Sandy City's extensive parks, including Dimple Dell Regional Park. In addition, just under \$400,000 will go towards lighting and court enhancements at Crescent Park, over \$800,000 in preserving hiking trails like the Bell Canyon and Bonneville Shoreline Trails, and \$175,000 to replace the Falcon Park Tot Lot. The budget also includes \$150,000 to improve streetscapes and back-facing walls throughout the city.



Tentative Budget

Fiscal Year 2019-2020



Budget Tools

- Balancing Spreadsheet
- Rate and Fee Estimator
- Balancing Act

Calendar

	April														
S	М	Т	W	Т	F	S									
	1	2	3	4	5	6									
7	8	9	10	11	12	13									
14	15	16	17	18	19	20									
21	22	23	24	25	26	27									
28	29	30													

	May														
S	М	Т	W	Т	F	S									
			1	2	3	4									
5	6	7	8	9	10	11									
12	13	14	15	16	17	18									
19	20	21	22	23	24	25									
26	27	28		30	31										

	June														
S	М	Т	W	Т	F	S									
						1									
2	3	4	5	6	7	8									
9	10	11	12	13	14	15									
16	17	18	19	20	21	22									
23	24	25	26	27	28	29									
30															

Date	Event
April 16	Receive & Adopt Tentative Budget
April -June	Review and Discuss Tentative Budget
May 14	Public Hearing
May 21 & 28	Department Presentations
June 22	Deadline for Adopting Certified Property Tax Rate with No Increase
June 30	Deadline for Adopting Final Budget with No Property Tax Increase
September 1	Deadline for Final Budget Adoption for Truth In Taxation Process

Property Tax Increase Calendar

	June									July				August/September							
S	М	Т	W	Т	F	S	S	М	Т	W	Т	F	S	S	М	Т	W	Т	F	S	
						1		1	2	3	4	5	6					1	2	3	
2	3	4	5	6	7	8	7	8	9	10	11	12	13	4	5	6	7	8	9	10	
9	10	11	12	13	14	15		-	ŕ					11	12	13	14	15	12	13	
16	17	18	19	20	21	22	14	15	16	17	18	19	20	16	17	18	19	20	21	22	
23	24	25	26	27	28	29	21	22	23	24	25	26	27	23	24	25	26	27	28	29	
30							28	29	30	31				30	31	1					

Date	Event
June 22	Deadline for Setting Proposed Property Tax Rate
July 22	Likely Date of County Notice of Sandy City Public Hearing
August 6	Public Notice Required During the Week Before Public Hearing
August 13	Likely Date for Public Hearing
September 1	Deadline for Final Budget Adoption with Property Tax Increase

Adjustments to the Tentative Budget

Consolidated Capital Projects Schedule Omissions

- 13822 Hazardous Concrete \$33,360
- 1103 Land Purchase \$498,975

*These appropriations are included elsewhere in the budget so no rebalancing is necessary. They were simply omitted from this schedule.

Parks & Cemetery

- Parks Crew Leader Pay and Benefits \$68,275
- Seasonal Pay and Benefits (\$68,275)

Adjustments to the Tentative Budget

CDBG

- CDBG Revenue (\$23,077)
- Special Programs
 - 23005 The Road Home Shelter (\$650)
 - 23010 South County Food Pantry (\$450)
 - 23013 South Valley Sanctuary (\$700)
 - 23037 YWCA Women's Shelter (\$450)
 - 23038 Family Support Center (\$462)
 - 23044 The Road Home Housing (\$750)
- Capital Outlays
 - 23056 Odyssey House (\$10,000)
 - 23065 Park Improvements \$48,063
 - 23066 Pedestrian/Accessibility Improvements (\$57,678)

Special Thanks

- Brett Neumann
- Zach Whalen
- Sam Burge
- Katrina Frederick
- Keri Rugg
- Barbara Higgins
- Melissa Cowen
- Department Heads and Staff
- Administration

Questions?

