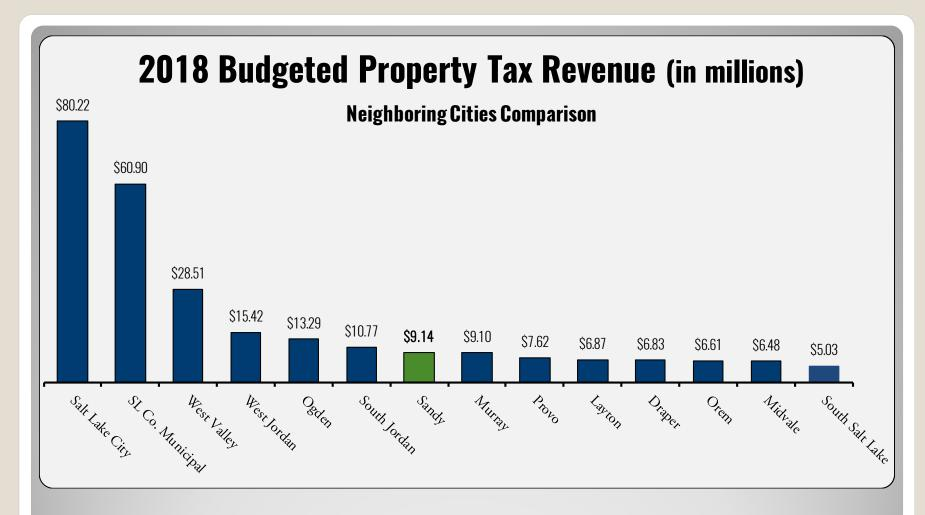
Sandy City Property Tax Comparison Data

July 2018

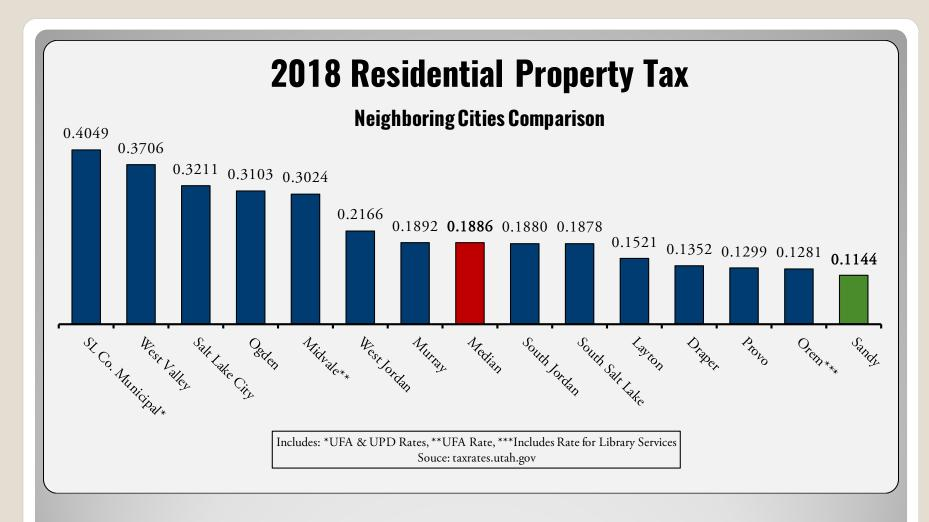




Sandy has the lowest property tax based on 2018 certified/proposed rates



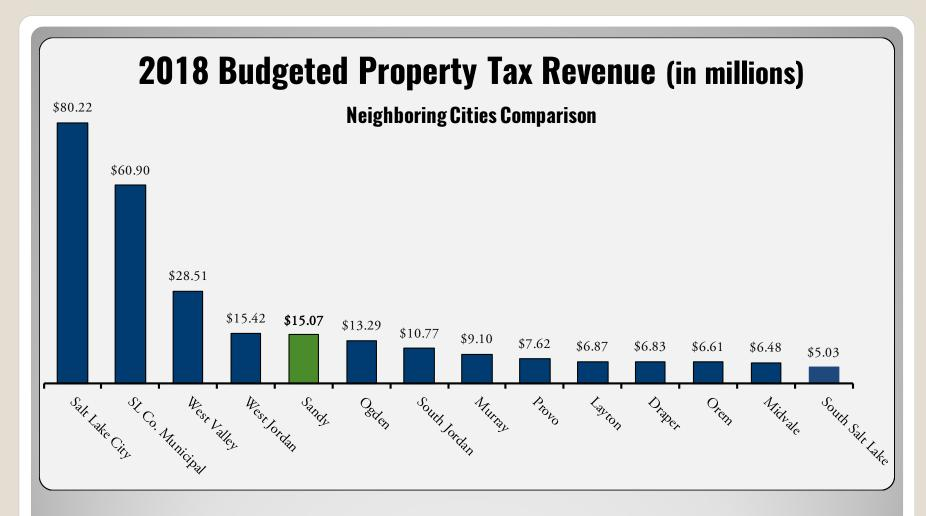
Sandy is 7th of 14 in total budgeted property tax revenue based on 2018 certified/proposed rates



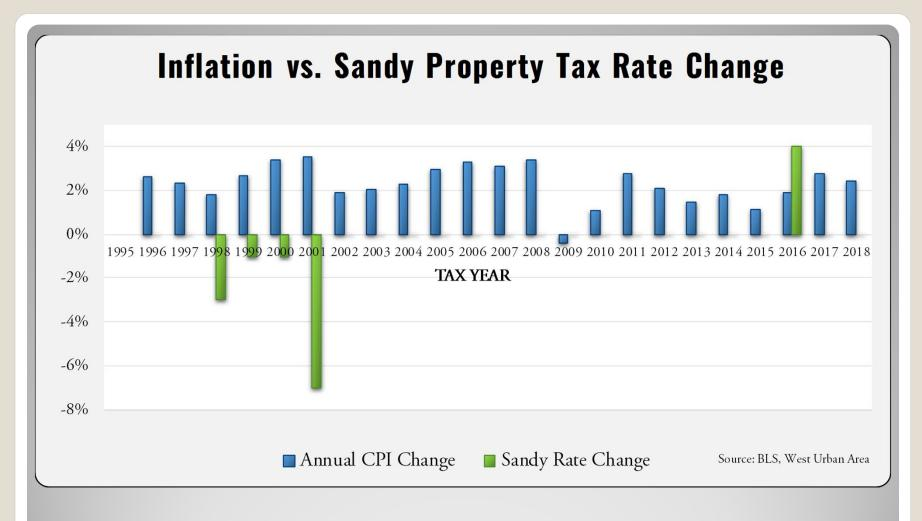
For Sandy to reach the median property tax rate it would require a 65% rate increase



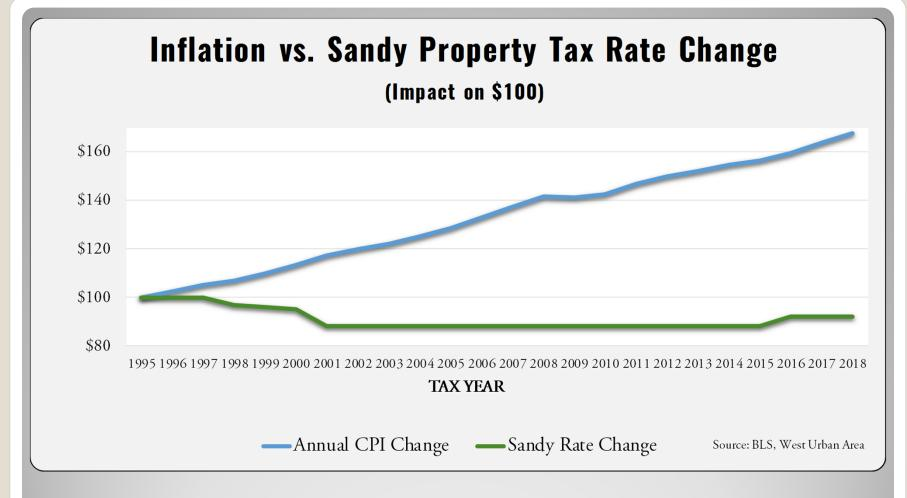
Sandy is 8th of 14 in property tax based on a 65% Sandy rate increase to match the median rate



Sandy is 5th of 14 in total budgeted property tax revenue based on a 65% Sandy rate increase



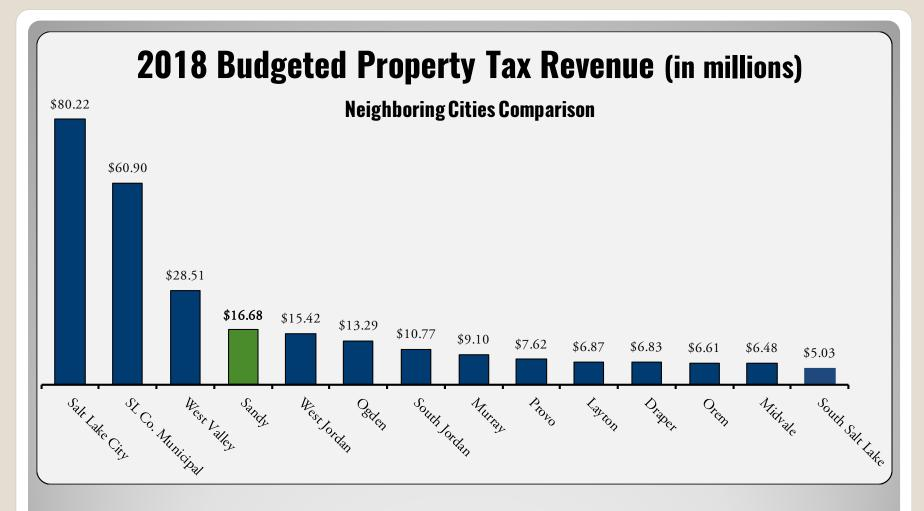
The value of Sandy's base property tax revenues have not kept pace with annual inflation



For Sandy to offset the impact of this inflation it would require an 83% property tax rate increase



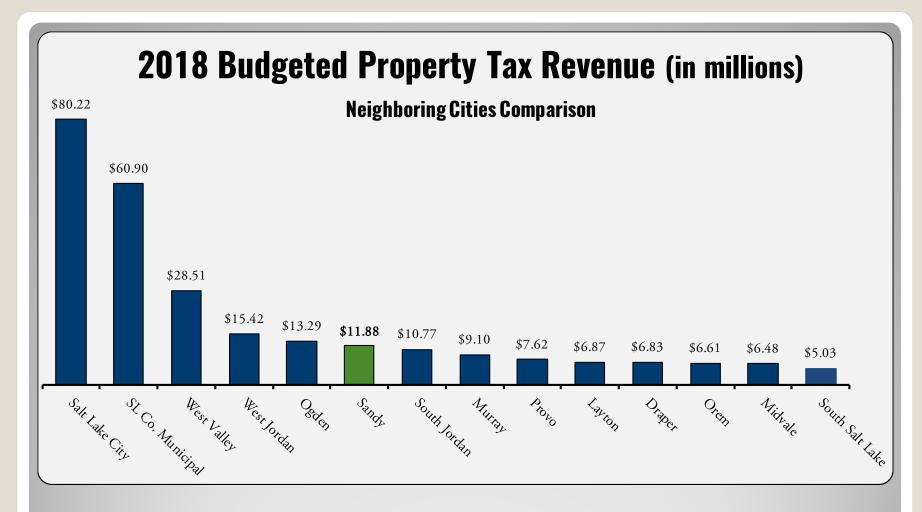
Sandy is 7th of 14 in property tax based on an 83% Sandy rate increase



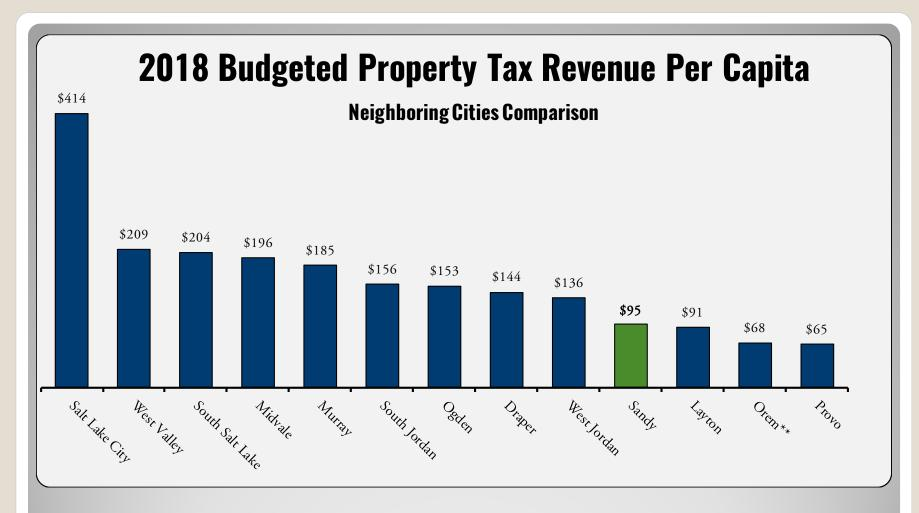
Sandy is 4th of 14 in total budgeted property tax revenue based on an 83% Sandy rate increase




Sandy is 11th of 14 in property tax based on an 30% Sandy rate increase



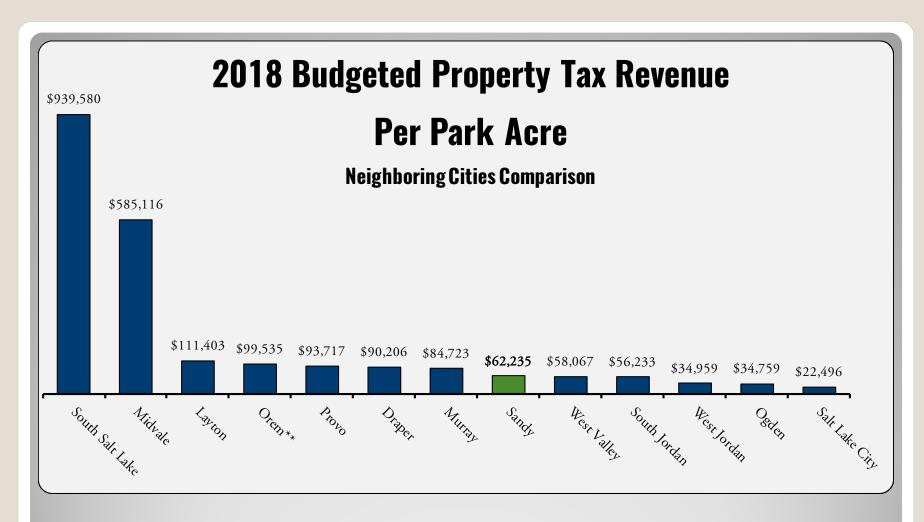
Sandy is 6th of 14 in total budgeted property tax revenue based on a 30% Sandy rate increase



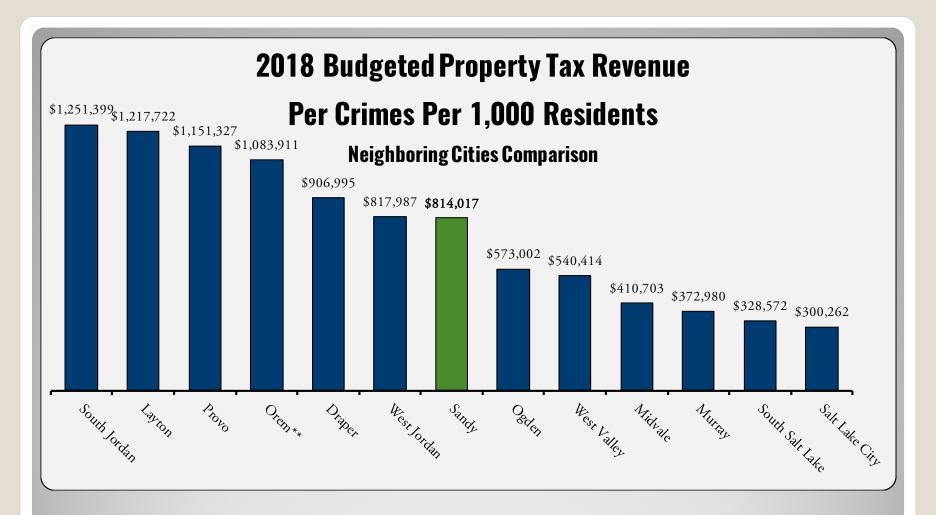
Sandy is 10th of 13 in total budgeted property tax revenue per capita



Sandy is 10th of 13 in total budgeted property tax revenue per weighted road mile



Sandy is 8th of 13 in total budgeted property tax revenue per park acre



Sandy is 7th of 12 in total budgeted property tax revenue per crimes committed per 1,000 residents

Property Tax Increase Impact Estimates							
			Monthly	Annual	Annual	Annual	
	Property	Home	Household	Household	General Fund	Risk Fund	Total
Description	Tax Rate*	Value	Impact	Impact	Impact	Impact	Impact
2018 Base	0.001144	\$350,000	\$ 18.35	\$ 220.22	\$ 8,675,289	\$ 463,321	\$9,138,610
			Incremental	Incremental	Incremental	Incremental	
Percentage	Property	Home	Household	Household	General Fund	Risk Fund	Total
Percentage Increase	Property Tax Rate*	Home Value	Household Impact**	Household Impact**	General Fund Impact**	Risk Fund Impact**	Total Impact**
	1 ,						
Increase	Tax Rate*	Value	Impact**	Impact**	Impact**	Impact**	Impact**
Increase 1%	Tax Rate*	Value \$ 350,000	Impact** \$ 0.18	Impact** \$ 2.20	Impact** \$ 86,750	Impact** \$ 4,630	Impact** \$ 91,380

^{*}Includes tort liability rate for the Risk Management Fund but does not include Alta Canyon Special Services District rate

Each 1% increase in the property tax rate generates \$91,380 in total property tax revenue

^{**}Rates and impact may vary based on redemption adjustment and new growth