Policies & Objectives

Encourage a healthy, more active lifestyle for citizens and employees

- Implement safety week in spring of each year.
- Provide programming for Shape Up Sandy with Healthy Sandy Committee.
- Develop and implement a variety of fitness, recreation, and sports programs.
- Provide health memberships for all benefitted employees.
- Provide and update facilities for recreational and fitness activities.
- o Renovate and improve existing facilities and equipment.

o Replace and improve small equipment in the Sports Center to enhance programs, risk management, facilities, and equipment.

- o Upgrade and replace Center equipment and furniture.
- Promote fitness through contests and promotions.
- Develop special events and festivals to involve the community including the Run Elevated Half Marathon and Triathlon.

- Implement risk management and safety programs for Alta Canyon to benefit employees and customers.

Encourage youth, adults, and families to participate in sports, recreation activities, or enrichment programs

- Provide quality programs and activities at reasonable costs.
- Develop youth sports through instructional camps.
- Continue to update and improve our website and online options.
- Ongoing customer service training for all employees.
- Improve and update our marketing strategies.
- Implement a 10 & under tennis program.

Enhance the efficiency and effectiveness of the Parks and Recreation Department

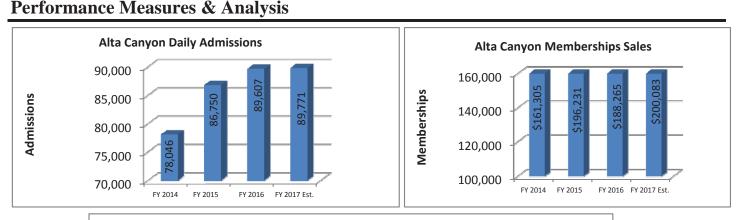
- Maximize new and repeat business from our clientele by exceeding their customer service expectations.
- Encourage teamwork between employees and divisions.
- Continue positive relationships, planning, & involvement of Facilities Division.
- Replace equipment including hot tub boilers, VAV boxes, cardio equipment.

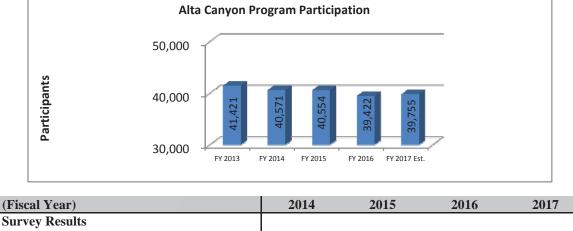
Five-year Accomplishments

- Continued a high standard of maintenance and cleanliness at the Center.
- Continued work on sustainability of the Center through utility conservations.
- Provided a safe family friendly recreation environment.
- Developed a replacement plan for purchase of new vans, cardio equipment, and computers and programs.
- Increased both the quality of service and the capacity of the Center programs.
- Implemented an ongoing replacement plan for aerobic equipment.
- Our Program and Aquatics Coordinator is certified as a Lifegaurd Instructor Trainer.
- Volunteer service for the division in excess of 230 hours in FY 2017.
- Replaced storage shed in FY 2017.
- Replaced 10 spin bikes, 3 treadmills, 1 stationary bike, and 1 stair steeper in FY 2017.
- Resurfaced multipurpose room floor in FY 2017.
- Replaced old 15-passenger van with a new bus in FY 2016 & FY 2017.
- Renovated the snack bar and updated menu offerings in FY 2017.
- Finished replacing all light bulbs with new, high efficiency LED bulbs in FY 2017.
- Added "off-site" childcare, allowing parents to drop their children off and leave Alta Canyon in FY 2016.
- Submitted an application to receive ZAP Tax funding to expand the Center in FY 2016.
- Hired a new Office Coordinator in FY 2016.
- Replaced mens and womens hot tub boilers in FY 2016.
- Replaced 3 treadmills and 2 TVs in the cardio room in FY 2016.
- Re-established an Adult Racquetball league in FY 2016.
- Created a noon employee Racquetball league in FY 2016.
- Started an adult tennis league in FY 2016.
- Purchased new furniture for the front lobby in FY 2016.
- Upgraded parking lot lighting with LED fixtures.
- Received Outstanding Department Class III from the Utah Recreation Parks Association in 2015.
- Converted part of the mens family locker room into a classroom in FY 2015.
- Replaced the lights in the racquetball courts with high efficiently LED lights in FY 2015.
- Upgraded two drinking fountains. New models have a water bottle filler in FY 2015.

Five-year Accomplishments (cont.)

- Offered special membership sales promotions in January and May in FY 2015.
- Installed new building sign and electronic marquee in FY 2015.
- Set up online registration for select programs in FY 2014.
- Held the first annual Run Elevated Half Marathon in FY 2014.
- Added additional schools to our Before and After School program in FY 2014.
- Added additional classes to our fitness schedule.
- Performed building improvements including replacing men's sauna heater, staining interior doors, installing ADA pool lift, replacing TVs in cardio room and installing a washer and dryer in FY 2014.
- Installed circular jogging path and pool deck improvements in FY 2014.
- Hired new Center Manager in FY 2013.
- Installed fire sprinkles in cardio room in FY 2013.
- Reconstructed the diving boards in FY 2013.
- Replaced the chlorine room door and frame in FY 2013.
- Installed wireless internet in FY 2013.
- Installed push bars on exterior doors in FY 2013.
- Replaced the heater in the women's sauna in FY 2013.





Measure (Fiscal Year)2014201520162017Citizen's Survey ResultsAlta Canyon Sports Center(Scale of 1-5, 5 = Very Satisfied)

Significant Budget Issues

1 Alta Canyon Fees - Some fees are recommended to increase based on rising costs for facilities, wages, utilities, and supplies. Other fees are recommended to increase based on a market survey.

Budget Information

Alta Canyon Sports Center

Imancing Sources: Actual Actual Actual Examate Interview 31111 Property Taxes Current \$ $361,734$ \$ $361,481$ \$ $363,885$ \$ $368,056$ \$ $370,000$ 31112 Property Taxes Delinquent $5,830$ $6,522$ $5,664$ $5,807$ $4,50$ 31111 Interest Income 948 $1,224$ $1,588$ 427 $1,000$ 3162 Cell Tower Lease $46,244$ $23,068$ $21,891$ $22,767$ $23,677$ 318251 Rental Income $25,983$ $20,117$ $20,177$ $17,242$ $17,007$ 318254 Merchandise Sales $1,415$ $1,817$ $2,400$ $2,864$ $3,60$ 318254 Merchandise Sales $1,415$ $1,817$ $2,400$ $2,864$ $3,60$ 318254 Merchandise Sales $1,415$ $1,817$ $2,900$ $2,204$ $3,2854$ 318254 Merchandise Sales $1,415$ $1,817$ $2,900$ $2,202$ $2,644$ $3,60$ 318255 Merchandises $561,026$ $563,658$ $601,897$ 20	Department 442	2014	2015	2016	2017	2018
31111 Property Taxes Current \$ 361,734 \$ 361,431 \$ 363,858 \$ 368,056 \$ 370,00 31112 Property Taxes Delinquent 5,830 6,522 5,664 5,807 4,500 3115 Motor Vehicle Fee 31,805 31,522 13,422 32,946 31,500 3162 Cell Tower Lease 46,244 23,668 21,891 22,767 23,67 31825 Food & Beverage Sales 24,481 20,117 20,117 17,242 17,000 318254 Forda & Beverage Sales 24,481 26,015 26,489 27,225 27,86 318254 Fordandise Sales 1,415 1,817 2,400 2,864 3,600 318254 Membership Fees 161,650 185,701 196,497 200,883 205,100 318254 Tommement & League Fees 60 1,781 1,800 790 2,20 3322 ale of fixed Assets - - - 6,301 5 251,022 \$ 1,368,779 \$ 1,376,561 \$ 1,399,39 Tintal Financing Sources \$ 1,308,727 \$ 1,314,585 \$ 1,368,79 \$ 1,370,561 \$ 1,300 411111 Regular Pay \$ 261,6	-	Actual	Actual	Actual	Estimated	Tentative
31112 Property Taxes Delinquent5,800 6.522 5.664 5.807 4.50 3115 Motor Vehicle Fee $31,805$ $31,524$ $31,422$ $32,946$ $31,501$ 3161 Interest Income 948 1.224 1.588 427 1.000 3162 Cell Tower Lease $46,244$ $22,968$ $21,891$ $22,767$ $23,67$ 31635 Indry Revenue 42 66 3.007 58 88 318251 Rental Income $25,983$ $20,117$ $20,177$ $17,242$ $17,000$ 318254 Merchandise Sales 1.415 1.817 2.400 2.864 3.003 318254 Merchandise Sales 1.415 1.817 2.400 2.864 3.003 318254 Merchandise Sales $1.61,650$ $185,701$ $196,497$ $200,883$ $205,100$ 318254 Instruction Fecs $51.308,727$ $$1.312,585$ $$1.360,797$ $$2.000,833$ $205,100$ 318254 Instruction Fecs $51.308,727$ $$1.312,585$ $$1.368,799$ $$1.370,561$ $$1.39,99$ 318254 Instruction Fecs $$1.308,727$ $$1.312,585$ $$1.368,795$ $$1.370,561$ $$1.39,997$ 318256 Instruction Fecs $$52.61,605$ $$2.51,022$ $$2.67,272$ $$2.74,078$ $$2.84,41$ 411111 Regular Pay $$$2.61,605$ $$2.51,022$ $$2.67,272$ $$2.74,078$ $$2.39,997$ 411111 Regular Pay $$$2.61,605$ $$2.51,022$ $$2.67,272$ $$2.74,078$ $$2.39,997$ 411111 Regular Pay $$$2.61,605$ $$2.54,022$ <						
3115 Moro Vehicle Fee 31,805 31,524 31,422 32,946 31,00 3161 Interest Income 948 1,224 1,588 427 1,00 3162 Cell Tower Lease 46,244 23,666 21,891 22,767 23,67 318053 Rental Income 25,983 20,117 20,177 17,242 17,00 318254 Renchandise Sules 1,415 1,817 2,409 2,564 3,60 318254 Merchandise Sules 1,415 1,817 2,400 2,564 3,60 318254 Merchandise Sules 1,415 1,817 2,400 2,864 3,60 318254 Merchandise Sules 1,415 1,817 2,400 2,864 3,60 318254 Merchandise Sules 1,415 1,817 2,400 2,882 3,600 3,205,10 318254 Merchandise Sules 1,415 1,817 2,400 3,826 3,312,326 5,10,30 5,20,332 5,21,302,32 5,21,302,32 5,21,302,32 5,24,013 1,33 2,049 4,242 4,44,40 8,454,41 4,1112 8,44,41 4,1112 4,1113 1,33 2,049 </td <td></td> <td></td> <td></td> <td></td> <td></td> <td></td>						
$\begin{array}{c c c c c c c c c c c c c c c c c c c $						4,500
$\begin{array}{cccccccccccccccccccccccccccccccccccc$						31,500
$ \begin{array}{c c c c c c c c c c c c c c c c c c c $						1,000
$\begin{array}{c c c c c c c c c c c c c c c c c c c $						· · · · ·
$\begin{array}{c c c c c c c c c c c c c c c c c c c $						85
$\begin{array}{c c c c c c c c c c c c c c c c c c c $						
$\begin{array}{c c c c c c c c c c c c c c c c c c c $						27,860
$\begin{array}{c c c c c c c c c c c c c c c c c c c $						103,900
318257 Membership Fees 161,650 185,701 196,497 200,883 205,10 318258 Tournament & League Fees 60 1,781 1,890 790 2.20 3322 Sale of fixed Assets - - 6.130 - 6.130 Total Financing Sources \$ 1,308,727 \$ 1,314,585 \$ 1,368,679 \$ 1,370,561 \$ 1,399,39 411111 Regular Pay \$ 261,605 \$ 251,022 \$ 267,272 \$ 274,078 \$ 284,41 411111 Seasonal Pay 401,036 449,340 488,809 539,043 454,29 41121 Variable Benefits 63,035 63,458 662,211 73,117 64,68 41121 Retiree Health Benefit 1,089 1,133 2,049 2,282 2,64 41132 Mileage Reimbursement 24 - - 85 200 41132 Mileage Reimbursement 24 - - 85 20 4123 Travel 434 - - - 4132 10,660 14,80 4123 Travel 434 - - - - - - - -						3,600
318258 Tournament & League Fees 60 1,781 1,890 790 2,20 3322 Sale of fixed Assets - - 6,130 - 6,130 - - 6,130 - - 6,130 - - 6,130 - - 6,130 - - 6,130 - - 6,130 - - 6,130 - - 6,130 - - 6,130 - - 6,130 - - 6,130 - - 6,130 - - - 8 1,399,392 F 10,084 12,259 15,984 14,450 8,454,492 41131 Vorterime/Gap 10,084 12,250 15,984 14,450 8,454,492 10,808 108,651 112,300 108,89 4112,100 108,89 4,133 2,049 2,282 2,64 41135 Hikee Health Benefit 1,089 1,133 2,049 2,282 2,64 41135 Hikee Health Benefit 1,089 1,131 1,080 1,						608,972
3392 Sale of fixed Assets - 6,130 Total Financing Sources \$ 1,308,727 \$ 1,314,585 \$ 1,368,679 \$ 1,370,561 \$ 1,399,39 Financing Uses: - - - - - 6,130 411111 Regular Pay \$ 261,605 \$ 251,022 \$ 267,272 \$ 274,078 \$ 284,41 411121 Seasonal Pay 401,036 449,340 488,809 539,043 454,29 411111 Variable Benefits 98,795 101,808 108,651 112,300 108,89 411211 Variable Benefits 63,035 63,458 62,211 73,117 64,68 411214 Retiree Health Benefit 1,089 1,133 2,049 2,282 2,64 41123 Dileage Reimbursement 24 - - 85 200 41123 Phone Allowance 964 964 968 892 84 41231 Travel 438 100 9,759 101,00 87 41232 Miceage Reimbursement 24 - - - -	-	161,650				205,100
Total Financing Sources\$ 1,308,727\$ 1,314,585\$ 1,368,679\$ 1,370,561\$ 1,399,39Financing Uses: 411111 Regular Pay\$ 261,605\$ 251,022\$ 267,272\$ 274,078\$ 284,41411121 Seasonal Pay401,036449,340488,809539,043454,29411121 Seasonal Pay10,08412,25915,98414,4508,455411211 Variable Benefits98,795101,808108,651112,300108,89411214 Retiree Health Benefit1,0891,1332,0492,2822,64441132 Mileage Reimbursement24852041135 Phone Allowance9649649688928441211 Boxks, Sub, & Memberships8,42310,0809,52910,66014,8041231 Travel43441232 Meetings43818018736750412400 Office Supplies3,3983,9716,1095,5373,60412400 Office Supplies444531530060412400 Supplies2,3244,0963,0923,7603,10412400 Miscellaneous Supplies2,6402,7921,4963892041251 Equipment O & M20,30923,47131,68026,802,53441252 Sewer4,0234,2124,4824,8604,1541252 Storm Water7,9067,5227,7427,7003,40412524 Heat20,64521,243		60	1,781	1,890		2,200
Financing Uses:4111111 Regular Pay\$ $261,605$ \$ $251,022$ \$ $267,272$ \$ $274,078$ \$ $284,41$ 411121 Seasonal Pay401,036 $449,340$ $488,809$ $539,043$ $454,29$ 411131 Overtime/Gap10,084 $12,259$ $15,984$ $14,450$ $8,45$ 411211 Variable Benefits98,795101,808 $108,651$ $112,300$ $108,89$ 411213 Fixed Benefit1,089 $1,133$ $2,049$ $2,282$ $2,64$ 41132 Mileage Reimbursement 24 -85 200 41135 Phone Allowance964964968 892 84 4121 Books, Sub, & Memberships $8,423$ $10,080$ $9,529$ $10,660$ $14,80$ 41231 Travel43441232 Meetings438 180 187 367 50 41240 Office Supplies $3,398$ $3,971$ $6,109$ $5,537$ $3,600$ 41240 Postage 592 542 401 604 60 41240 Diffice Supplies $2,324$ $4,096$ $3,092$ $3,760$ $3,10$ 41240 Diffice Supplies $2,324$ $4,096$ $3,092$ $3,760$ $3,10$ 41251 Equipment O & M $6,473$ $8,277$ $3,983$ $3,549$ $6,50$ 41252 Newer & Lights $49,271$ $47,458$ $46,852$ $48,032$ $49,50$ 41240 Computer Supplies 4242 $2,327$ $7,702$ $9,400$ 412525 Sewer $4,023$ $4,212$ $4,86$		-	-	-	6,130	-
411111 Regular Pay \$ 261,605 \$ 251,022 \$ 267,272 \$ 274,078 \$ 284,44 411121 Seasonal Pay 401,036 4449,340 488,809 539,043 454,29 411131 Overtime/Gap 10,084 12,259 15,984 14,450 8,454 411211 Variable Benefits 987,95 101,808 108,651 112,300 108,89 411214 Retirce Health Benefit 1,089 1,133 2,049 2,282 2,64 41132 Mileage Reimbursement 24 - - 85 200 41121 Books, Sub., & Memberships 8,423 10,080 9,529 10,660 14,80 4121 Books, Sub., & Memberships 8,423 10,080 9,529 10,660 14,80 4123 Travel 434 - - - - - 41240 Office Supplies 3,398 3,971 6,109 5,537 3,60 412400 Office Supplies 2,324 4,006 3,092 3,760 3,10 41240 Omputer Supplies 2,324 4,006 3,092 3,760 3,10 412400 Miscellancous Supplies	Total Financing Sources	\$ 1,308,727	\$ 1,314,585	\$ 1,368,679	\$ 1,370,561	\$ 1,399,395
411121 Seasonal Pay401,036449,340488,809539,043454,29411131 Overtime/Gap10,08412,25915,98414,4508,45411211 Variable Benefits98,795101,808108,651112,300108,89411213 Fixed Benefits63,03563,458662,21173,11764,6841132 Mileage Reimbursement24852041135 Phone Allowance964964968892844121 Books, Sub., & Memberships8,42310,0809,52910,66014,8041231 Travel43441231 Travel4381801873675041232 Meetings4381801873675041240 Office Supplies3,3983,9716,1095,5373,6041240 Office Supplies2,52440160460041240 Ouriforms2,3244,0963,0923,7603,1041240 Ouriforms2,3244,0963,0923,7603,1041240 Uniforms2,3244,0963,0923,7603,10412523 Ibuilding O & M6,4738,2773,9833,5496,50412525 Sewer4,0234,2124,4824,8604,1541252 Storm Water7,9067,5227,7427,7029,4041252 Storm Water7,9067,5227,7427,7029,4041252 Storm Water7,9063,6623,6723,68						
411131 Overtime/Gap10,08412,25915,98414,4508,455411211 Variable Benefits98,795101,808108,651112,300108,89411213 Fixed Benefits63,035 $63,458$ $62,211$ 73,117 $64,68$ 411214 Retiree Health Benefit1,0891,1332,0492,2822,6441132 Mileage Reimbursement24852041135 Phone Allowance964964968892844121 Books, Sub., & Memberships8,42310,0809,52910,66014,8041231 Travel43441232 Meetings4381801873675041232 Meetings4381801873675041240 Office Supplies3,3983,9716,1095,5373,6041240 Postage5925424016046041240 Uniforms2,2844,0963,0923,7603,10041240 Uniforms2,6802,7921,4963892041251 Building O & M20,3974,745846,85248,03249,5041252 Sewer4,0234,2124,4824,8604,1541252 Storm Water7,9067,5227,7427,7029,4041252 Storm Water7,9067,5227,7427,7029,4041252 Storm Water3,3663,6723,6723,6823,70412529 Street Lights-501546		\$ 261,605	\$ 251,022	\$ 267,272	\$ 274,078	\$ 284,410
411211 Variable Benefits $98,795$ $101,808$ $108,651$ $112,300$ $108,89$ 411213 Fixed Benefits $63,035$ $63,458$ $62,211$ $73,117$ $64,68$ 41124 Retiree Health Benefit $1,089$ $1,133$ $2,049$ $2,282$ $2,64$ 41132 Mileage Reimbursement 24 $ 85$ 20 41135 Phone Allowance 964 964 968 892 84 4121 Books, Sub., & Memberships $8,423$ $10,080$ $9,529$ $10,660$ $14,80$ 41221 Public Notices $4,101$ $ 41231$ Travel 434 $ 41232$ Meetings 438 180 187 367 50 41235 Training 428 560 115 100 87 41240 Office Supplies $3,398$ $3,971$ $6,109$ $5,537$ $3,60$ 41240 Ourputer Supplies $2,324$ $4,096$ $3,092$ $3,760$ $3,100$ 41240 Uniforms $2,324$ $4,096$ $3,092$ $3,760$ $3,100$ 412490 Miscellaneous Supplies $2,680$ $2,792$ $1,496$ 389 200 41251 Building O & M $20,309$ $23,471$ $31,680$ $26,896$ $25,34$ 41252 Kever $4,023$ $42,12$ $4,860$ $4,15$ 41252 Newer & Lights $40,23$ $42,122$ $4,860$ $4,15$ 41252 Stever $4,023$ $4,212$ $4,860$ $4,15$ 412526 Water 7	411121 Seasonal Pay	401,036	449,340	488,809	539,043	454,294
411213 Fixed Benefits63,03563,45862,21173,11764,68411214 Retiree Health Benefit1,0891,1332,0492,2822,6441132 Mileage Reimbursement24852041135 Phone Allowance964964968892844121 Books, Sub., & Memberships8,42310,0809,52910,66014,8041231 Travel43441232 Meetings4381801873675041232 Meetings4381801873675041242 Postage5925424016046041240 Office Supplies3,3983,9716,1095,5373,6041240 Computer Supplies44453153006041240 Uniforms2,3244,0963,0923,7603,1041249 Okisellaneous Supplies2,6802,7921,4963892041251 Equipment O & M6,4738,2773,9833,5496,5041252 Newer & Lights40,034,2124,4824,8604,1541252 Stever4,0234,2124,4824,8604,1541252 Water7,9067,5227,7427,7029,40412529 Street Lights-50154654955412529 Street Lights-50154654955412529 Nuere1,9063,6723,6723,6823,70412529 Str	411131 Overtime/Gap	10,084	12,259	15,984	14,450	8,450
411214 Retiree Health Benefit1,0891,1332,0492,2822,64 41132 Mileage Reimbursement248520 41135 Phone Allowance96496496889284 4121 Books, Sub., & Memberships8,42310,0809,52910,66014,80 41221 Public Notices4,101 41231 Travel434 41232 Meetings43818018736750 41235 Training42856011510087 412400 Office Supplies3,3983,9716,1095,5373,60 41240 Computer Supplies2,3244,0963,0923,7603,10 412450 Uniforms2,3244,0963,0923,7603,10 41251 Equipment O & M6,4738,2773,9833,5496,50 412523 Power & Lights49,27147,45846,85248,03249,50 412525 Sewer4,0234,2124,4824,8604,15 412526 Water7,9067,5227,7427,7029,40 412525 Storet Lights-50154654955 412516 Norder3,3663,6723,6723,6823,70 412525 Storet Lights-50154654955 412526 Water7,9067,5227,7427,7029,40 412526 Storet Lights-501546549	411211 Variable Benefits	98,795	101,808	108,651	112,300	108,897
$\begin{array}{c c c c c c c c c c c c c c c c c c c $	411213 Fixed Benefits	63,035	63,458	62,211	73,117	64,682
41135 Phone Allowance964964968892844121 Books, Sub., & Memberships8,42310,0809,52910,66014,8041221 Public Notices4,10141231 Travel43441232 Meetings4381801873675041235 Training4285601151008741240 Office Supplies3,3983,9716,1095,5373,6041240 Postage5925424016046041240 Computer Supplies444531530060412490 Miscellaneous Supplies2,3244,0963,0923,7603,1041251 Equipment O & M6,4738,2773,9833,5496,5041252 Building O & M20,30923,47131,68026,89625,34412525 Sewer4,0234,2124,48248604,15412526 Water7,9067,5227,7427,7029,40412529 Street Lights-50154654955412529 Street Lights-50154654955412529 Street Lights-50154654955412541 Pool Chemicals14,37712,87612,86615,95320,50	411214 Retiree Health Benefit	1,089	1,133	2,049	2,282	2,640
41135 Phone Allowance964964968892844121 Books, Sub., & Memberships8,42310,0809,52910,66014,8041221 Public Notices4,10141231 Travel43441232 Meetings4381801873675041235 Training4285601151008741240 Office Supplies3,3983,9716,1095,5373,6041240 Postage5925424016046041240 Computer Supplies444531530060412490 Miscellaneous Supplies2,3244,0963,0923,7603,1041251 Equipment O & M6,4738,2773,9833,5496,5041252 Building O & M20,30923,47131,68026,89625,34412525 Sewer4,0234,2124,48248604,15412526 Water7,9067,5227,7427,7029,40412529 Street Lights-50154654955412529 Street Lights-50154654955412529 Street Lights-50154654955412541 Pool Chemicals14,37712,87612,86615,95320,50	41132 Mileage Reimbursement	24	-	-	85	200
41221 Public Notices $4,101$ $ 41231$ Travel 434 $ 41232$ Meetings 438 180 187 367 50 41232 Meetings 438 180 187 367 50 41235 Training 428 560 115 100 87 412400 Office Supplies $3,398$ $3,971$ $6,109$ $5,537$ $3,60$ 412420 Postage 592 542 401 604 60 412440 Computer Supplies 444 531 5 300 60 412490 Miscellaneous Supplies $2,324$ $4,096$ $3,092$ $3,760$ $3,10$ 412490 Miscellaneous Supplies $2,680$ $2,792$ $1,496$ 389 20 412511 Equipment O & M $6,473$ $8,277$ $3,983$ $3,549$ $6,50$ 412521 Building O & M $20,309$ $23,471$ $31,680$ $26,896$ $25,34$ 412523 Power & Lights $49,271$ $47,458$ $46,852$ $48,032$ $49,50$ 412525 Sewer $4,023$ $4,212$ $4,482$ $4,860$ $4,15$ 412527 Storm Water $3,366$ $3,672$ $3,672$ $3,682$ $3,700$ 412529 Street Lights $ 501$ 546 549 55 412531 Grounds O & M 482 35 382 150 65 412541 Pool Chemicals $14,377$ $12,876$ $12,866$ $15,953$ $20,50$	-	964	964	968	892	840
41221 Public Notices $4,101$ $ 41231$ Travel 434 $ 41232$ Meetings 438 180 187 367 50 41232 Meetings 438 180 187 367 50 41235 Training 428 560 115 100 87 412400 Office Supplies $3,398$ $3,971$ $6,109$ $5,537$ $3,60$ 412420 Postage 592 542 401 604 60 412440 Computer Supplies 444 531 5 300 60 412490 Miscellaneous Supplies $2,324$ $4,096$ $3,092$ $3,760$ $3,10$ 412490 Miscellaneous Supplies $2,680$ $2,792$ $1,496$ 389 20 412511 Equipment O & M $6,473$ $8,277$ $3,983$ $3,549$ $6,50$ 412521 Building O & M $20,309$ $23,471$ $31,680$ $26,896$ $25,34$ 412523 Power & Lights $49,271$ $47,458$ $46,852$ $48,032$ $49,50$ 412525 Sewer $4,023$ $4,212$ $4,482$ $4,860$ $4,15$ 412527 Storm Water $3,366$ $3,672$ $3,672$ $3,682$ $3,700$ 412529 Street Lights $ 501$ 546 549 55 412531 Grounds O & M 482 35 382 150 65 412541 Pool Chemicals $14,377$ $12,876$ $12,866$ $15,953$ $20,50$	4121 Books, Sub., & Memberships	8,423	10,080	9,529	10,660	14,800
41231 Travel 434 $ 41232$ Meetings 438 180 187 367 50 41235 Training 428 560 115 100 87 412400 Office Supplies $3,398$ $3,971$ $6,109$ $5,537$ $3,60$ 412420 Postage 592 542 401 604 600 412440 Computer Supplies 4444 531 5 300 60 412450 Uniforms $2,324$ $4,096$ $3,092$ $3,760$ $3,10$ 412490 Miscellaneous Supplies $2,680$ $2,792$ $1,496$ 389 20 412511 Equipment O & M $6,473$ $8,277$ $3,983$ $3,549$ $6,50$ 412521 Building O & M $20,309$ $23,471$ $31,680$ $26,896$ $25,34$ 412523 Power & Lights $49,271$ $47,458$ $46,852$ $48,032$ $49,50$ 412525 Sewer $4,023$ $4,212$ $4,482$ $4,860$ $4,153$ 412525 Sewer $4,023$ $4,212$ $4,482$ $4,860$ $4,153$ 412527 Storm Water $3,366$ $3,672$ $3,672$ $3,682$ $3,700$ 412529 Street Lights $ 501$ 546 549 555 412521 Hool Chemicals $14,377$ $12,876$ $12,866$ $15,953$ $20,50$	*		-	-	-	-
41232 Meetings4381801873675041235 Training42856011510087412400 Office Supplies3,3983,9716,1095,5373,60412420 Postage59254240160460412440 Computer Supplies444531530060412450 Uniforms2,3244,0963,0923,7603,10412490 Miscellaneous Supplies2,6802,7921,49638920412511 Equipment O & M6,4738,2773,9833,5496,50412523 Power & Lights49,27147,45846,85248,03249,50412525 Sewer4,0234,2124,4824,8604,15412527 Storm Water3,3663,6723,6723,6823,70412529 Street Lights-50154654955412521 Fundido O & M4823538215065	41231 Travel		-	-	-	-
41235 Training42856011510087412400 Office Supplies3,3983,9716,1095,5373,60412420 Postage59254240160460412440 Computer Supplies444531530060412450 Uniforms2,3244,0963,0923,7603,10412490 Miscellaneous Supplies2,6802,7921,49638920412511 Equipment O & M6,4738,2773,9833,5496,50412523 Power & Lights49,27147,45846,85248,03249,50412525 Sewer4,0234,2124,4824,8604,15412527 Storm Water3,3663,6723,6723,6823,70412529 Street Lights-50154654955412531 Grounds O & M4823538215065412541 Pool Chemicals14,37712,87612,86615,95320,50			180	187	367	500
412400 Office Supplies3,3983,9716,1095,5373,60412420 Postage592542401604600412440 Computer Supplies444531530060412450 Uniforms2,3244,0963,0923,7603,10412490 Miscellaneous Supplies2,6802,7921,49638920412511 Equipment O & M6,4738,2773,9833,5496,50412521 Building O & M20,30923,47131,68026,89625,34412523 Power & Lights49,27147,45846,85248,03249,50412525 Sewer4,0234,2124,4824,8604,15412526 Water7,9067,5227,7427,7029,40412529 Street Lights-50154654955412531 Grounds O & M4823538215065412541 Pool Chemicals14,37712,87612,86615,95320,50	· · · · · · · · · · · · · · · · · · ·	428	560	115	100	875
412420 Postage59254240160460 412440 Computer Supplies 444 531530060 412450 Uniforms $2,324$ $4,096$ $3,092$ $3,760$ $3,10$ 412490 Miscellaneous Supplies $2,680$ $2,792$ $1,496$ 389 20 412511 Equipment O & M $6,473$ $8,277$ $3,983$ $3,549$ $6,50$ 412521 Building O & M $20,309$ $23,471$ $31,680$ $26,896$ $25,34$ 412523 Power & Lights $49,271$ $47,458$ $46,852$ $48,032$ $49,50$ 412524 Heat $20,645$ $21,243$ $20,063$ $24,232$ $23,00$ 412525 Sewer $4,023$ $4,212$ $4,482$ $4,860$ $4,155$ 412526 Water $7,906$ $7,522$ $7,742$ $7,702$ $9,400$ 412527 Storm Water $3,366$ $3,672$ $3,672$ $3,682$ $3,700$ 412529 Street Lights- 501 546 549 55 412531 Grounds O & M 482 35 382 150 65 412541 Pool Chemicals $14,377$ $12,876$ $12,866$ $15,953$ $20,500$		3,398	3,971	6,109	5,537	3,600
412440 Computer Supplies444531530060412450 Uniforms2,3244,0963,0923,7603,10412490 Miscellaneous Supplies2,6802,7921,49638920412511 Equipment O & M6,4738,2773,9833,5496,50412521 Building O & M20,30923,47131,68026,89625,34412523 Power & Lights49,27147,45846,85248,03249,50412525 Sewer4,0234,2124,4824,8604,15412526 Water7,9067,5227,7427,7029,40412527 Storm Water3,3663,6723,6723,6823,70412529 Street Lights-50154654955412531 Grounds O & M4823538215065412541 Pool Chemicals14,37712,87612,86615,95320,50						600
412450 Uniforms2,3244,0963,0923,7603,10412490 Miscellaneous Supplies2,6802,7921,49638920412511 Equipment O & M6,4738,2773,9833,5496,50412521 Building O & M20,30923,47131,68026,89625,34412523 Power & Lights49,27147,45846,85248,03249,50412525 Sewer4,0234,2124,4824,8604,15412526 Water7,9067,5227,7427,7029,40412527 Storm Water3,3663,6723,6723,6823,70412529 Street Lights-50154654955412531 Grounds O & M4823538215065412541 Pool Chemicals14,37712,87612,86615,95320,50	-					600
412490 Miscellaneous Supplies2,6802,7921,49638920412511 Equipment O & M6,4738,2773,9833,5496,50412521 Building O & M20,30923,47131,68026,89625,34412523 Power & Lights49,27147,45846,85248,03249,50412524 Heat20,64521,24320,06324,23223,00412525 Sewer4,0234,2124,4824,8604,15412526 Water7,9067,5227,7427,7029,40412527 Storm Water3,3663,6723,6723,6823,70412529 Street Lights-50154654955412531 Grounds O & M4823538215065412541 Pool Chemicals14,37712,87612,86615,95320,50						3,100
412511 Equipment O & M6,4738,2773,9833,5496,50412521 Building O & M20,30923,47131,68026,89625,34412523 Power & Lights49,27147,45846,85248,03249,50412524 Heat20,64521,24320,06324,23223,00412525 Sewer4,0234,2124,4824,8604,15412526 Water7,9067,5227,7427,7029,40412527 Storm Water3,3663,6723,6723,6823,70412529 Street Lights-50154654955412531 Grounds O & M4823538215065412541 Pool Chemicals14,37712,87612,86615,95320,50						200
412521 Building O & M20,30923,47131,68026,89625,34412523 Power & Lights49,27147,45846,85248,03249,50412524 Heat20,64521,24320,06324,23223,00412525 Sewer4,0234,2124,4824,8604,15412526 Water7,9067,5227,7427,7029,40412527 Storm Water3,3663,6723,6723,6823,70412529 Street Lights-50154654955412531 Grounds O & M4823538215065412541 Pool Chemicals14,37712,87612,86615,95320,50						6,500
412523 Power & Lights49,27147,45846,85248,03249,50412524 Heat20,64521,24320,06324,23223,00412525 Sewer4,0234,2124,4824,8604,15412526 Water7,9067,5227,7427,7029,40412527 Storm Water3,3663,6723,6723,6823,70412529 Street Lights-50154654955412531 Grounds O & M4823538215065412541 Pool Chemicals14,37712,87612,86615,95320,50						25,340
412524 Heat20,64521,24320,06324,23223,00412525 Sewer4,0234,2124,4824,8604,15412526 Water7,9067,5227,7427,7029,40412527 Storm Water3,3663,6723,6723,6823,70412529 Street Lights-50154654955412531 Grounds O & M4823538215065412541 Pool Chemicals14,37712,87612,86615,95320,50	-					49,500
412525 Sewer4,0234,2124,4824,8604,150412526 Water7,9067,5227,7427,7029,400412527 Storm Water3,3663,6723,6723,6823,700412529 Street Lights-501546549550412531 Grounds O & M48235382150650412541 Pool Chemicals14,37712,87612,86615,95320,500	e			,		
412526 Water7,9067,5227,7427,7029,40412527 Storm Water3,3663,6723,6723,6823,70412529 Street Lights-50154654955412531 Grounds O & M4823538215065412541 Pool Chemicals14,37712,87612,86615,95320,50						4,150
412527 Storm Water3,3663,6723,6723,6823,70412529 Street Lights-50154654955412531 Grounds O & M4823538215065412541 Pool Chemicals14,37712,87612,86615,95320,50						9,400
412529 Street Lights-50154654955412531 Grounds O & M4823538215065412541 Pool Chemicals14,37712,87612,86615,95320,50						3,700
412531 Grounds O & M4823538215065412541 Pool Chemicals14,37712,87612,86615,95320,50				,		552
412541 Pool Chemicals 14,377 12,876 12,866 15,953 20,50		482				650
125 17 Other 1 Off Octain 10,707 3,705 0,705 3,004 3,50						
						12,573

Budget Information


Alta Canyon Sports Center

	2014	2015	2016	2017	2018
Department 442	Actual	Actual	Actual	Estimated	Tentative
41334 Legal Counsel	-	-	-	-	1,000
41341 Audit Services	1,802	1,850	1,911	-	2,000
41342 Credit Card Processing	12,786	13,092	13,814	14,953	13,500
413621 Property Insurance	10,521	10,640	10,745	10,763	11,000
41384 Contract Services	8,048	9,264	9,663	6,548	6,780
41387 Advertising	5,433	4,509	4,719	4,576	5,300
41401 Administrative Charges	78,230	82,142	86,249	90,561	95,089
414111 IT Charges	24,134	28,583	27,319	25,382	27,609
41460 Risk Management Charges	3,725	3,492	4,016	4,528	4,387
41471 Fleet O&M	7,439	7,103	9,308	7,885	9,663
415412 Equipment & Supplies	38,406	38,192	67,637	51,192	53,700
415422 Food & Beverages	11,730	12,331	15,144	12,656	9,650
415424 Pro Shop Merchandise	1,236	1,262	2,412	1,829	600
4173 Building Improvements	8,115	14,901	5,628	14,613	-
4174 Equipment	-	5,000	25,205	41,100	-
43472 Fleet Purchases	34,940	-	-	-	-
4370 Capital Outlays	2,760	-	-	-	-
4374 Capital Equipment	-	-	25,046	-	-
Total Financing Uses	\$ 1,256,963	\$ 1,277,728	\$ 1,423,669	\$ 1,475,998	\$ 1,350,331
Excess (Deficit) of Financing Sources					
over Financing Uses	51,764	36,857	(54,990)	(105,437)	49,064
Accrual Adjustment	41,473	12,000	30,787	-	-
Balance - Beginning	189,075	282,312	331,169	306,966	201,529
Balance - Ending	\$ 282,312	\$ 331,169	\$ 306,966	\$ 201,529	\$ 250,592



Dipping Dogs

Staffing Information		Bi-weekly Salary			Full-time Equivalent		
Statting Information	Minimum		N	Iaximum	FY 2016	FY 2017	FY 2018
Regular:							
Division Manager	\$	2,153.60	\$	3,187.20	1.00	1.00	1.00
Program & Aquatics Coordinator	\$	1,493.60	\$	2,210.40	1.00	1.00	1.00
Youth Programs & Daycare Coordinator	\$	1,493.60	\$	2,210.40	1.00	1.00	1.00
AC Facilities & Maintenance Crew Leader	\$	1,392.00	\$	2,060.00	1.00	1.00	1.00
Office Coordinator	\$	1,296.00	\$	1,918.40	1.00	1.00	1.00
AC Maintenance Mechanic/Custodian	\$	1,045.60	\$	1,547.20	1.00	1.00	1.00
Part-time Non-benefitted / Seasonal:					23.85	23.85	23.85
Aerobics Instructor	\$	17.22	\$	27.38			
Aerobics Coordinator	\$	17.22	\$	27.38			
Pool Manager	\$	10.19	\$	16.20			
Personal Trainer	\$	10.19	\$	16.20			
Tennis Coordinator	\$	10.19	\$	16.20			
Office Aide II	\$	10.19	\$	16.20			
Lifeguard Supervisor	\$	7.83	\$	12.45			
Racquetball Coordinator	\$	7.83	\$	12.45			
Swim School Supervisor	\$	7.83	\$	12.45			
Sports Coordinator (tennis/volleyball/							
wallyball/racquetball)	\$	7.83	\$	12.45			
Child Watch Supervisor	\$	7.83	\$	12.45			
Diving Coach	\$	7.83	\$	12.45			
Swim Coach	\$	7.83	\$	12.45			
Assistant Lifeguard Supervisor	\$	7.83	\$	12.45			
Water Safety Instructor	\$	7.83	\$	12.45			
Youth Camp Counselor II	\$	7.83	\$	12.45			
Youth Camp Counselor I	\$	7.83	\$	12.45			
Swim School Supervisor	\$	7.83	\$	12.45			
Kinder Camp Teacher	\$	7.83	\$	12.45			
Preschool Coordinator/Teacher	\$	7.83	\$	12.45			
Office Aide I	\$	7.83	\$	12.45			
Concession Attendant/Cashier	\$	7.83	\$	12.45			
Custodian I/II	\$	7.83	\$	12.45			
Lifeguard	\$	7.83	\$	12.45			
Child Watch Attendant	\$	7.83	\$	12.45			
			To	otal FTEs	29.85	29.85	29.85



Summer Camp



Remodeled Snack Bar



I-CAN-TRI (triathlon)

Fee Information	2014	2015	2016	2017	2018
	Approved	Approved	Approved	Approved	Proposed
3169 Sundry Revenue	* • • •	**	* • •	* • •	* • • •
Return Check Fee	\$25	\$25	\$25	\$25	\$25
Participation Cancellation Fee (Indiv.)	\$15	\$15	\$15	\$15	\$20 1
318251 Rental Income					
Equipment Rental Fees	\$1 - \$2	\$1 - \$3	\$1 - \$3	\$1 - \$3	\$1 - \$3
Locker Rental					
Daily Rental	\$2	\$2	\$2	\$2	\$2
Annual / Member	\$23	\$25	\$25	\$25	\$25
Pavilion Rental / Picnic / Per 4 Hours	\$35 - \$45	\$35 - \$45	\$35 - \$45	\$40 - \$50	\$40 - \$50
Pool					
Rental / Per Hour	\$150	\$155	\$155	\$160	\$165 1
Birthday Pool Party	\$87 - \$92	\$90 - \$95	\$90 - \$95	\$90 - \$95	\$95 - \$105 1
Birthday Pool Party / Additional	\$3 - \$9.25	\$3.50 - \$10	\$3.50 - \$10	\$3.50 - \$10	\$3.75 - \$10 1
Private Pool Pavilion / 2 Hours	\$50 - \$55	\$55 - \$60	\$55 - \$60	\$55 - \$60	\$60 - \$75 1
Towel Rental	* 2	**	**	**	*2 5 0
Daily Rental	\$2	\$2.50	\$2.50	\$2.50	\$2.50
Punch Card / 20 Rentals	\$20	\$22	\$22	\$22	\$22
Multi-Purpose Room / Hour	N/A	\$35 - \$45	\$35 - \$45	\$35 - \$45	\$35 - \$45
318252 Food & Beverage Sales					
Concessions & Special Fees	per dept.	per dept.	per dept.	per dept.	per dept.
318253 Admission Fees					
Center Daily Admission					
Children (resident / non-res)	\$2.00 / \$2.75	\$2.25 / \$3.00	\$2.50 / \$3.25	\$2.50 / \$3.25	\$2.75 / \$3.50 1
Youth (resident / non-res)	\$3.50 / \$4.50	\$3.75 / \$4.75	\$4.00 / \$5.00	\$4.00 / \$5.00	\$4.25 / \$5.25 1
Adult (resident / non-res)	\$4.50 / \$5.75	\$4.75 / \$6.00	\$5.00 / \$6.25	\$5.00 / \$6.25	\$5.25 / \$6.50 1
Senior/Student (resident / non-res)	\$3.50 / \$4.50	\$3.75 / \$4.75	\$4.00 / \$5.00	\$4.00 / \$5.00	\$4.25 / \$5.25 1
Group Rate (Child/Adult)	\$3 / \$4	\$3.25 / \$4.25	\$3.50 / \$4.50	\$3.50 / \$4.50	\$3.75 / \$4.75 1
Punch Pass 10 punches (res / non-res)	N/A	\$37 / \$45	\$40 / \$50	\$40 / \$50	\$43 / \$55 1
Dippin' Dogs					
Per Owner & Dog	\$8	\$8	\$8	\$9	\$10 1
Additional Dog	\$2	\$2	\$2	\$2	\$2
Childwatch					
Per Hour (on-site/off-site)	\$1.75	\$2	\$2	\$2 - \$5	\$2 - \$5
20 Punch Card / Member (on-site/off-site)	\$25	\$30	\$30	\$30 - \$50	\$30 - \$50
Sprint Triathlon	\$28 - \$56	\$30 - \$60	\$30 - \$60	\$30 - \$60	\$30 - \$75 1
Volleyball					
Court Fees / Member / Per 2 Hours	\$7.50	\$8	\$9	\$9	\$10 1
Court Fees / Non-Member / Per 2 Hrs	\$9.50	\$10	\$11	\$11	\$12 1
Light Fee / Mem / Non-Mem / Per 2 Hrs	\$6.25 / \$10.50		\$6.50 / \$11	\$6.50 / \$11	\$7 / \$12 1
-	\$0.257\$10.50	\$0.507 \$11	\$0.507 \$11	\$0.507 \$11	φ//φ12
318254 Merchandise Sales					
Retail Sales	per dept.	per dept.	per dept.	per dept.	per dept.
318256 Instruction Fees					
Certification Training					
Lifeguard	\$50 - \$180	\$180	\$180	\$185	\$185 - \$210 1
Lifeguard Instructor Training (LGI)	N/A	N/A	N/A	N/A	\$185 - \$240 1
Water Safety Instructor	\$180	\$180	\$180	\$185	\$185 - \$210 1

	2014	2015	2016	2017	2018
Fee Information	Approved	Approved	Approved	Approved	Proposed
318256 Instruction Fees Cont.					
Before / After School Program					
Member / Per Month	\$260 - \$355	\$260 - \$355	\$260 - \$355	\$265 - \$360	\$270 - \$365 1
Non-member / Per Month	\$290 - \$385	\$290 - \$385	\$290 - \$385	\$290 - \$385	\$300 - \$395 1
Non-refundable / Registration Fee	\$50	\$50	\$50	\$50	\$50
Fitness Classes					
Per Class	\$5.00 - \$6.50	\$5.00 - \$6.50	\$5.00 - \$6.50	\$5.00 - \$6.50	\$5.00 - \$6.50
A+ Annual Upgrade	N/A	\$125	\$130	\$135	\$135
Punch Pass / 13 Fitness Classes	\$40 - \$63	\$40 - \$63	\$45 - \$68	\$45 - \$68	\$50 - \$75 1
Punch Pass / 13 Classes / Employee	\$14	\$14	\$14	\$20	\$20
Kinder Camp					
Member / Per Month	\$100	\$100	\$100	\$108	\$108
Non-member / Per Month	\$116	\$116	\$116	\$121	\$121
Late Pick-up Fee					
Before & After School, Pre-school,	\$ 1 - \$50	\$ 1 - \$50	\$ 1 - \$50	\$ 1 - \$50	\$ 1 - \$50
Summer Camp, and Rebel Camp					
Martial Arts					
Per Month	\$53 - \$90	\$53 - \$90	\$53 - \$95	\$53 - \$95	\$53 - \$95
Personal Training / Per Hour	\$45 - \$50	\$50 - \$60	\$50 - \$60	\$50 - \$100	\$50 - \$100
Pre-school					
Monthly / Member	\$115	\$115	\$115	\$95 - \$125	\$95 - \$125
Monthly / Non-member	\$137	\$137	\$137	\$117 - \$147	\$117 - \$147
Non-refundable Registration Fee	\$25	\$25	\$25	\$35	\$35
Racquetball					
Private Lessons / Per Hour	\$32 - \$37	\$32 - \$37	\$32 - \$37	\$32 - \$37	\$32 - \$37
Semi-private Lessons / Per Hour	\$16 - \$21	\$16 - \$21	\$16 - \$21	\$16 - \$21	\$16 - \$21
Summer Camp					
Member /Month	\$310-\$510	\$310-\$510	\$310-\$510	\$310-\$510	\$320-\$525 1
Non-member/month	\$350-\$546	\$350-\$546	\$350-\$546	\$350-\$546	\$360-\$560 1
Rebel/member/month	\$310-\$504	\$310-\$504	\$310-\$504	\$310-\$504	\$320-\$525 1
Rebel/non-member/month	\$350-\$546	\$335-\$546	\$335-\$546	\$335-\$546	\$360-\$560 1
Non-refundable / Registration Fee	\$100	\$100	\$100	\$100	\$100
Swimming Lessons					
Group Lessons Per Session	\$25 to \$50	\$25 to \$50	\$25 to \$55	\$30 to \$65	\$30 to \$65
Private / One 30-Minute Lesson	\$20 - \$30	\$22 - \$32	\$22 - \$35	\$25 - \$40	\$25 - \$40
Private / Four 30-Minute Lessons	\$60 - \$75	\$63 - \$77	\$63 - \$80	\$65 - \$85	\$65 - \$85
Semi-private / One 30-Minute Lesson	\$15 - \$25	\$16 - \$26	\$16 - \$30	\$18 - \$35	\$18 - \$35
Semi-private / Four 30-Minute Lessons	\$45 - \$55	\$47 - \$58	\$47 - \$60	\$48 - \$70	\$48 - \$70
Diving Per Session	\$40 - \$55	\$45 - \$60	\$45 - \$65	\$48 - \$68	\$48 - \$68
Aces Swim Team Per Summer	\$115 - \$136	\$118 - \$140	\$118 - \$140	\$125 - \$150	\$125 - \$150
Tennis Lessons					
Group Lessons / Member / Session	\$48	\$48	\$48	\$50	\$50
Group Lessons / Non-member / Session	\$53	\$53	\$53	\$55	\$55
Private / One 30-Minute Lesson	\$20 - \$30	\$22 - \$32	\$22 - \$32	\$25 - \$40	\$25 - \$40

Fee Information	2014	2015	2016	2017	2018
	Approved	Approved	Approved	Approved	Proposed
318256 Instruction Fees Cont.					
Tennis Lessons Cont.					
Private / Four 30-Minute Lessons	\$60 - \$75	\$63 - \$77	\$63 - \$77	\$65 - \$85	\$65 - \$85
Semi-private / One 30-Minute Lesson	\$15 - \$20	\$16 - \$26	\$16 - \$26	\$18 - \$35	\$18 - \$35
Semi-private / Four 30-Minute Lessons	\$40 - \$50	\$47 - \$58	\$47 - \$58	\$48 - \$70	\$48 - \$70
Tumbling / Hip Hop / Jazz					
Ages 7 & Under / Per Month	\$30 - \$65	\$30 - \$65	\$30 - \$65	\$30 - \$65	\$30 - \$65
Ages 8 & Older / Per Month	\$35 - \$100	\$35 - \$100	\$35 - \$100	\$35 - \$100	\$35 - \$100
Volleyball					
Clinics	\$45 - \$50	\$45 - \$50	\$45 - \$50	\$45 - \$50	\$45 - \$50
Wallyball					
Youth Clinic / Session	\$7 - \$9	\$7 - \$9	\$7 - \$9	\$7 - \$9	\$7 - \$9
Other Camp, Classes, or Clinics	\$25 - \$200	\$25 - \$200	\$25 - \$200	\$25 - \$200	\$25 - \$200
318257 Membership Fees					
Memberships					
Family Yearly / Resident	\$325	\$335	\$335	\$340	\$354
Family Yearly / Non-resident	\$375	\$385	\$385	\$391	\$407
Couple Yearly / Resident	\$260	\$270	\$270	\$275	\$286
Couple Yearly / Non-resident	\$290	\$311	\$311	\$316	\$329
Single Yearly / Resident	\$195	\$205	\$205	\$210	\$218
Single Yearly / Non-resident	\$225	\$236	\$236	\$241	\$251
Senior Single Yearly / Resident	\$160	\$165	\$165	\$170	\$177
Senior Single Yearly / Non-resident	\$190	\$190	\$190	\$196	\$204
Senior Couple Yearly / Resident	\$205	\$215	\$215	\$220	\$229
Senior Couple Yearly / Non-resident	\$235	\$247	\$247	\$253	\$263
Family Summer / Resident	\$200	\$210	\$210	\$215	\$224
Family Summer / Non-resident	\$225	\$242	\$242	\$248	\$258
Couple Summer / Resident	\$160	\$170	\$170	\$175	\$182
Couple Summer / Non-resident	\$185	\$196	\$196	\$202	\$210
Single Summer / Resident	\$125	\$130	\$130	\$135	\$140
Single Summer / Non-resident	\$145	\$150	\$150	\$155	\$161
Senior Couple Summer / Resident	\$115	\$120	\$120	\$125	\$130
Senior Couple Summer / Non-resident	\$130	\$138	\$138	\$144	\$150
Senior Single Summer / Resident	\$90	\$95	\$95	\$100	\$104
Senior Single Summer / Non-resident	\$100	\$109	\$109	\$115	\$120
Monthly / Resident / Non-Summer	\$26	\$27	\$27	\$28	\$29
Monthly / Resident / Summer	\$45	\$47	\$47	\$48	\$50
Monthly / Non-res. / Non-summer	\$35	\$32	\$32	\$33	\$34
Monthly / Non-res. / Summer	\$47	\$54	\$54	\$55	\$57
318258 Tournament & League Fees					
Racquetball					
Tournament	\$20 - \$35	N/A	N/A	\$10 - \$35	\$10 - \$35
League	N/A	\$40	\$40 - \$60	\$40 - \$70	\$40 - \$70
Tennis	N/A	N/A	N/A	\$50 - \$60	\$50 - \$60